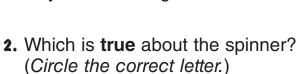
1. Use the bar graph to answer the questions. (*Circle the correct letter.*)

Of which color car were there the most?


- A. green
- **B.** blue
- C. red

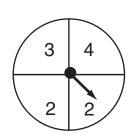
Of which color car were there the least?

- A. yellow
- **B.** green
- C. red



- A. It is most likely you will land on a 2.
- B. It is most likely you will land on a 3.



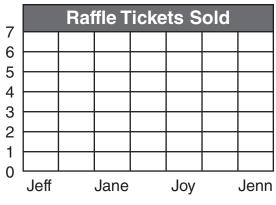


Graphs, Data and Probability

Name Date ______ Date _____

1. Complete the graph using the information below. Shade one square with your pencil for each mark.

Raffle Tickets Sold	
Jenn	}
Jeff	## I
Joy	JHL
Jane	



- 2. If you grab one card without looking, which card will you most likely pick? (Circle the correct letter.)
 - A. Number 3
 - B. Number 2
 - C. Number 9





2



9