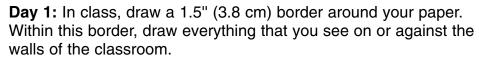
A New Perspective

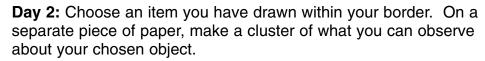






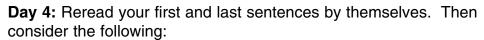








Day 3: Using your cluster, write 15 or more lines from the point of view of your chosen object, using the first person or "I" voice.



- Does the first sentence tell the reader what you are going to be writing about?
- Does the last sentence sum up what you wrote about?
- Rework these two sentences until they sound terrific.
- Reread the middle section. Edit it.
- Rewrite your whole piece neatly inside the border that you created on Day 1. Be sure that your paragraph breaks, spelling, and punctuation are perfect so that your paper is ready to publish in the classroom.
- Finally, caption your artwork, using the format below:



